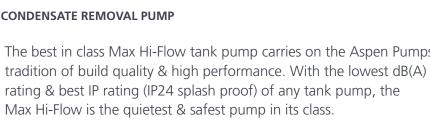




# Max Hi Flow

The best in class Max Hi-Flow tank pump carries on the Aspen Pumps tradition of build quality & high performance. With the lowest dB(A) rating & best IP rating (IP24 splash proof) of any tank pump, the Max Hi-Flow is the guietest & safest pump in its class.





550L/h max. flow



### **KEY FEATURES**

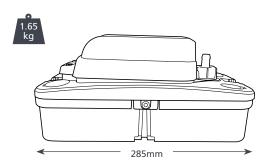
- IP24 Splash proof
- Easy access tank
- Built in spirit level

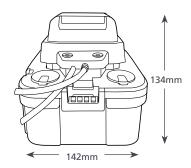
# **SUITABILITY**

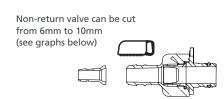
- Up to 733kW / 2.5m Btu/h
- Ducted units; Floor standing & Chassis units; Cassette units

✓ Perfect for... Large commercial units

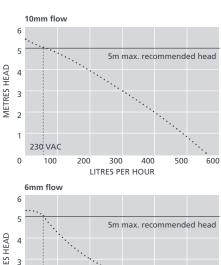








MAX HI-FLOW (10	MM FLOW) @ 230 VAC 50HZ
Max. flow	550L/h @ 0m head
Max. rec. head	5m
Tank capacity	1.5L
dB(A) @ 1m	44
Power supply	230 VAC, 0.7A, 50/60Hz
Rated	Non continuous (5 mins on, 5 mins off)
Class	I appliance
Max. unit output	733kW / 2.5m Btu/h
Max. water temp	40°C / 104°F
Inlet/outlet	x4 21-27mm in, 6 & 10mm out
IP Protection	IP24
Safety switch	3A Normally Closed
Thermal protection	✓



		i								
	0	100	200	300 LITRES PE			600			
		6mm flow								
	6									
		• • • • •								
METRES HEAD	5	٠.		5m	max. rec	ommende	ed head			
	4									
	3		٠.,							
	2				····.	•••				
	1	230 VA	2				••••			
	0	50	100	150 LITRES PE			300			

TANK PUMP OPTIONS						
MAX Hi-Flow	FP3503					
SUGGESTED XTRA ACCESSORIES						
Description		Part No.				
Rubber adaptor	20-32/24/200	FP2013				
Rigid pipe						



For more installation accessories take a look at our Aspen Xtra range

15mm / 3/4"

## **IN THE BOX**

Max Hi-Flow tank pump • Fixing kit incl. rod mount and wall mount clips • Install manual

Download manual at aspenpumps.com

Information correct at time of going to press